FIRST QUARTER REPORT

FINANCIAL REVIEW

Net operating revenue for the quarter ending March 31, 2015 was slightly lower than the same period in 2014. Net revenue for the 12 months ending March 31, 2015, excluding the mark to market on investments, was comparable with the same period in 2014.

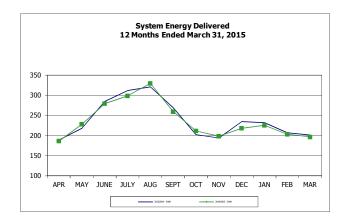
The market value adjustment for investments was favorable \$3.6 million for the 12 months ended March 31, 2015, compared to an unfavorable \$4.2 million for the same period in 2014. The authority typically holds all investments to maturity, so no market value gains or losses during the term of the investment are normally recognized.

OTHER ACTIVITY

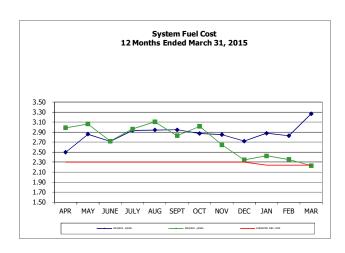
The OMPA Board of Directors held its annual strategic planning retreat in April. Topics included strategic planning, long-term capital forecasting, and distributed generation.

The Authority has signed Power Supply Contracts with two new municipalities, Mooreland and Fort Supply with service dates to begin later in 2015.

David W. Osburn, General Manager May 14, 2015



Energy deliveries for the first quarter of 2015 were comparable to 2014. Energy costs were lower in 2015, primarily due to lower natural gas prices.




Printed at no cost to the taxpayers of Oklahoma. 100 copies of this publication have been printed by OMPA at a cost of \$194.65.



by the members we serve.





Oklahoma Municipal Power Authority (OMPA)

First Quarter Financial Report For Period Ended March 31, 2015

OMPA Website Address: www.ompa.com

BALANCE SHEETS

(UNAUDITED, DOLLARS IN THOUSANDS)

STATEMENTS OF NET REVENUES (UNAUDITED, DOLLARS IN THOUSANDS)

MARCH 31			
	2015	2014	
ASSETS AND OTHER DEBITS			OPERATING REVENUES
UTILITY PLANT:			
Electric Plant in Service	\$608,488	\$585,048	OPERATING EXPENSES:
Fuel Reserves	2,489	2,461	Purchase Power
Construction in Progress	94,529	59,999	Generation
Electric Plant Leased to FPL	41,484	43,396	Transmission
Accumulated Depreciation	(248,970)	(229,045)	Administrative
	498,020	461,859	Depreciation
DEGEDICATED FUNDS	101.750	101.070	Other Operating Expenses
RESTRICTED FUNDS	121,759	191,070	
CURRENT ASSETS:			NET OPERATING REVENUES
Cash and Investments	30,336	36,746	
Net Receivables	15,137	15,652	OTHER REVENUES (EXPENSES):
Inventory	9,816	7,141	Gain/Loss on Assets
Prepayments	10,761	4,050	Investment Income
Interest Receivable	321	330	Net Increase (Decrease) in
	66,371	63,919	Fair Value of Investments
			Other Income (Expenses)
OTHER ASSETS	143,835	128,304	
	<u>\$829,985</u>	<u>\$845,152</u>	
			INTEREST AND DEBT EXPENSE:
			Interest on Long-Term Debt
LONG TERM DEBT:			Amortization of Finance Costs
Series 1992 Bonds Payable	\$61,905	\$70,585	NET DEFERRED COSTS TO RECOVER
Series 2001 Bonds Payable	-	25,575	IN FUTURE YEARS
Series 2003 Bonds Payable	-	16,100	
Series 2005 Bonds Payable	36,100	39,700	NET REVENUES
Series 2007 Bonds Payable	135,375	135,375	
Series 2008 Bonds Payable	9,000	99,330	
Series 2010 Bonds Payable	160,560	165,295	
Series 2013 Bonds Payable	172,485	172,485	
Series 2014 Bonds Payable	123,180	-	
Unamort. Prem. / (Disc.)	<u>21,420</u>	4,843	
	720,025	729,288	NOTES:
Nata Daniella EDI Enguera	41 404	12 200	Restricted funds include both current and
Note Payable - FPL Energy	41,484	43,396	noncurrent assets held in Trust.
CURRENT LIABILITIES:			
Accounts Payable	12,641	19,466	These Statements have been prepared by OMPA,
Bond Interest Payable	7,885	8,090	
Other Liabilities	5,746	5,864	without audit. In the opinion of Management, all
	26,272	33,420	adjustments necessary to fairly present OMPA's
			financial position and results of operations at
DEFERRED REVENUE	10,996	13,058	March 31, 2015 and 2014 have been made.
ACCUMULATED NET REVENUES	31,208	25,990	

\$845,152

\$829,985

	MAR	CH 31	MARCH 31		
2	2015	2014	2015	2014	
\$42.	,787	\$44,728	187,881	\$183,855	
18. 4. 1. 5.	,877 ,503 ,355 ,783 ,334 ,376 ,228	6,113 21,650 4,139 1,647 5,046 509 39,104	32,094 79,248 17,963 6,902 20,767 1,814 158,788	41,994 68,664 17,137 6,188 20,135 1,982 156,100	
	,559	5,624	29,093	27,755	
1,	427 ,036 (<u>21)</u> ,442	357 1,702 (21) 2,038	3 1,832 3,654 (84) 5,405	1,608 (4,263) (84) (2,739)	
	,740 <u>350</u> ,090	6,948 537 7,485	27,299 1,916 29,215	24,957 2,302 27,259	
	296	(111)	(65)	2,615	
(\$^	<u>793)</u>	<u>\$66</u>	\$5,218	\$372	

QUARTER ENDED

TWELVE MONTHS

ENDED

Certain additional information and footnote disclosures normally included in financial statements prepared in accordance with generally accepted accounting principles have been omitted. It is suggested that this information be read in conjunction with the audited financial statements and notes included in OMPA's 2014 Annual Report.

PARTICIPATING CITIES

Altus Municipal Authority Blackwell Municipal Authority Comanche Public Works Authority Copan Public Works Authority **Duncan Public Utilities Authority** Edmond Public Works Authority Eldorado Public Works Authority Fairview Utilities Authority Frederick Public Works Authority Geary Utilities Authority Goltry Public Works Authority Granite Public Works Authority Hominy, Oklahoma, Public Works Authority Kingfisher Public Works Authority Laverne Public Works Authority Lexington Public Works Authority Mangum Utilities Authority Manitou Public Works Authority Marlow Municipal Authority Newkirk Municipal Authority Okeene Public Works Authority Olustee Public Works Authority Orlando Public Works Authority Pawhuska Public Works Authority Perry Municipal Authority Ponca City Utility Authority Pond Creek Public Works Authority Prague Public Works Authority Purcell Public Works Authority Ryan Utilities Authority Spiro Municipal Improvement Authority Tecumseh Utility Authority Tonkawa Municipal Authority Walters Public Works Authority Watonga Public Works Authority Waynoka Utilities Authority Wetumka Municipal Authority Wynnewood City Utilities Authority Yale Water and Sewage Trust

BOARD OF DIRECTORS

Charles Lamb, Chairman Buddy Veltema, Vice Chairman Robert Johnston, Secretary Mary Rupp, Treasurer

Greg Buckley Homer Nicholson
Dale Bunn Dave Slezickey
Jim Frieda Leslie Swinerton
Jim Greff Jim Joseph, Ex-officio

EXECUTIVE STAFF

David W. Osburn, General Manager
John Vansant, CFO and Director of Corporate Services
Drake N. Rice, Director of Member Services
Michael Mushrush, Director of Operations
Randy Elliott, General Counsel